N.B. This chart is from the Resene historical file.

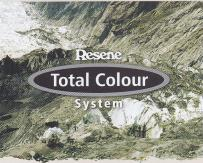
> Please refer to current Resene colour charts for the latest colour options.

Pesene Whites & neutrals












the paint the professionals use

A collection of colours ranging from brightest whites to creams, beiges and monochromatic greys and blacks, ideal on their own or as a contrast to bolder colours.

Inspired by our local landscapes, the subtleties of the natural environment are captured in this range.

> Whites and neutrals are the perfect backdrop to any setting, both interior and exterior, contemporary and traditional.



Looking for pure white? Most Resene premium paints are also available in white.

See the Resene The Range Whites & Neutrals fandeck or W palette series for a white colour sample and more whites and neutrals colour options.



Picture to palette

Not sure which colour to choose? Turn your favourite photo into a Resene colour palette using the free online Resene Palette Generator. Using your photo, the Resene Palette Generator creates a colour palette of Resene colours that reflects the colours in your picture. You can use your favourite pictures to inspire your colour schemes. Or scan in a favourite flower, shell or painting and use that as inspiration for your next colour palette. Try it out for yourself at www.resene.com/picturepalette.



Explore a colour library

View an extensive range of Resene colour swatches in the online Resene colour library, then download the ones you like. Once you have found your favourites, order testpots online and try them out for yourself in the real world. Or browse through the in-store libraries of colour that can be found at most Resene ColorShops and resellers. With thousands of variously coloured A4 swatches to pore over, you're bound to find one that suits.



'See' the finish

Virtual painting with Resene EzyPaint allows you to visualise the entire colour scheme before the redecorating even starts. Available free from the Resene website, www.resene.com/ezypaint.



Put your colour to the test

No matter how you select your colours, always use testpots to confirm your choices in the area you are planning to paint. Resene testpots are available from your local Resene ColorShop or reseller or you can order online from the Resene website.



Choose the right product

We have an extensive range of paints, coatings, wood stains and more to suit your decorating projects. View the Resene Recommended paint systems brochure or ask Resene staff for help choosing the right paint system for your project.



Keep your project cooler

If you are planning to use dark colours outside consider investing in a Resene CoolColour. Colours made using Resene CoolColour technology reflect more heat than a standard colour minimising the stress on the coating and the substrate and reducing unwanted heat buildup inside. Check with Resene ColorShop or reseller staff to see whether a Resene CoolColour is right for your project.



Keep it looking good

Annual washing will help maintain the fresh appearance of your paintwork. Follow the recommendations in the Resene Caring for your paint finish brochure or on the Resene website to keep your paint finish looking its best.



Choose to help the environment

You can minimise the effect your next decorating project has on the environment by choosing one of the Resene range of Environmental Choice approved products. Our commitment to sustainability led to Resene being named Sustainable Business of the Year at the 2010 National Sustainable **Business Awards.**



Enjoy the Resene Promise of Quality Guarantee

Enjoy the Resene Promise of Quality Guarantee on a wide range of Resene premium paints. See your Resene ColorShop, reseller or the Resene website for a copy.




Be PaintWise

For tips on minimising the impact of your decorating on the environment see www.resene.com/paintwise.

Remember you only get authentic Resene colours when you use Resene tinters in Resene paint bases. Resene Non VOC tinters and the true Resene colour formulations are unique and only available from Resene. So make sure you insist on genuine Resene products and tinters for your project.

> 1800 738 383 www.resene.com.au



the paint the professionals use

Colour code Tone RGB Colour LRV% N96-006-099 91 242 240 230 Alabaster (Eighth Sea Fog) W All Black 23 N25-001-264 CB 4 24 24 24 N37-002-259 Μ 60 61 62 **Baltic Sea** 10 CC Y96-012-090 W 89 244 239 224 Bianca U Black CC N24-000-098 4 30 30 30 Black White N93-005-100 W 84 229 228 219 N28-005-068 0 Bokara Grey cc 5 42 39 37 Concrete Double Alabaster (Qtr Sea Fog) cc N87-002-093 W 70 210 209 205 N95-004-106 W 88 243 243 237 228 226 218 Double Black White N90-005-099 W 77 W W Double Pearl Lusta Y92-024-085 80 233 220 190 Double Sea Fog Double Spanish White N90-005-100 76 223 221 212 Y84-029-081 W 65 210 195 163 WW Double White Pointer Y85-009-084 66 209 204 193 86 77 Eighth Spanish White Eighth Tea Y94-010-075 246 238 226 N90-005-072 W 226 222 216 CC Eighth Thorndon Cream N94-007-096 W 86 240 238 229 45 8 92 Grey Chateau Grey Friars * N73-006-251 N35-004-253 W 159 163 167 CC 49 52 54 M/MI CC Half Alabaster N97-003-099 W 240 238 235 Half Black White Half Merino N94-004-096 W 86 84 240 238 234 236 234 226 N94-006-090 W Half Napa Y76-014-081 W 51 180 173 158 CC Y95-012-089 N95-007-092 241 234 215 242 240 231 Half Pearl Lusta WW 89 87 85 78 41 65 Half Rice Cake Half Sea Fog (Triple Alabaster) Half Spanish White W N94-005-102 239 238 231 Y91-020-082 W W 230 219 199 Half Stack N70-002-168 152 156 153 cc Y85-015-083 W 206 198 181 Half Tea CC 78 64 78 Half Thorndon Cream G91-012-093 W W 229 225 211 Half Truffle cc Y84-009-084 205 201 190 W 226 225 219 Half White Pointer N91-005-090 CC D W P Ironsand * сс N36-003-056 9 57 55 53 Merino Y91-009-076 78 40 225 219 208 163 154 135 Y70-020-082 Napa CC Parchment Y86-022-086 W 67 208 200 176 CC Pearl Lusta Y94-018-087 W W 86 89 234 224 200 242 241 237 Quarter Black White N96-004-100 Quarter Napa сс Y81-013-083 W 59 199 194 181 Quarter Pearl Lusta G96-012-092 WW 91 90 242 237 221 Quarter Rice Cake N96-006-096 246 244 237 Quarter Spanish White Y93-015-083 W 84 235 226 210 Quarter Tea Y89-010-084 WW 74 83 224 218 208 CC Quarter Thorndon Cream Quarter Truffle G93-011-091 233 230 218 N87-007-077 W 70 216 211 203 CC **Rice Cake** G94-010-092 W W W 85 239 236 222 Sea Fog (Hint Of Grey) Silver Chalice N92-005-100 N76-003-139 223 221 214 172 174 169 81 49 CC 71 34 57 Spanish White Y88-024-082 W W W 222 209 183 N65-003-154 N80-002-228 133 136 133 181 183 183 Stack cc Surrender CC Y81-019-081 W 59 191 181 162 Tea CC 71 67 Thorndon Cream Y87-016-090 G84-012-095 WW 220 215 198 202 199 185 Titania CC Triple Sea Fog N87-007-094 W 71 216 213 206 Truffle White Pointer Y78-011-083 W W 54 190 185 173 сс 72 218 214 204 CC N89-007-087 Key: CB = Cool black MI = Mid grey W = White D = DeepO = OchreL = LightP = Pastel= Mid = Ultra deep

Approx

W = White Cc = Also available as a Resene CoolColour[™]. A change in tone or product may be required for some colours to achieve a Resene CoolColour effect. CoolColour and standard variants of a specific colour use different pigment combinations by necessity to achieve a match to the same Resene master colour standard. This can cause slight colour differences depending on the degree and type of light, which naturally varies with the time of day.

Note 1: The approximate light reflectance value (LRV) of a colour indicates the amount of visible light that a colour will reflect. Black has a light reflectance value of 0% and absorbs all light. The surfaces are consequently very dark and can get very hot. In contrast, white has a light reflectance value of 100% and keeps a building light and cool. All colours fit within these two extremes. A Resene CoolColour[™] is formulated to reflect more of the suris energy, improving the colour's heat and total solar reflectance (TSR) properties compared to a normal colour, keeping the coating, substrate and building cooler.

Note 2: Mid to dark colours are not suitable for some exterior substrates and if used may cause damage to the substrate, such as warping, checking and premature failure. Always check with the substrate supplier prior to commencing any work to ensure colour selections fit within their guidelines. Resene also manufactures Resene CoolColour technology and this may increase the colour range that can be suitable over some heat sensitive substrates - refer Resene for further information.

Note 3: Tones listed above are subject to change if colours are reformulated.

Note 4: Colours may be available in selected products or sizes only. Check with Resene ColorShop or Reseller staff to ensure your selected colour is available in the product and/ or size you require.

Note 5: Colours marked with * have been matched to the equivalent COLORBOND® or COLORSTEEL® colour samples in 2009. If an exact match is required we recommend you check your chosen colour against the actual sample of the product prior to purchasing. COLORBOND® is a registered trademark of Bluescope Steel Limited. COLORSTEEL® is a registered trademark of New Zealand Steel Limited.

Note 6: This colour chart is finished with Resene SpaceCote Low Sheen waterborne enamel, a product ideally suited to kitchens, bathrooms and broadwall areas.

0800 RESENE (737 363) www.resene.co.nz

© Copyright Resene Paints Ltd, February 2001. Accurate reproduction of the colours shown in this colour range is only available using genuine Resene premium products, tinters and formulations. These are not available from other manufacturers or retailers. Unauthorised use of Resene colours and colour names breaches Resene's copyright and trademark rights. Colours may appear to vary with different gloss levels, lighting, substrate texture and application method and technique. Always try a Resene testpot or view a large physical colour sample before making your final choice. Printed on environmentally responsible paper produced in an ISO14001 (Environmental Management System) accredited mill, from Elemental Chlorine Free (ECF) pulp sourced from sustainable forests and plantations. Printed using vegetable-based inks. Please recycle.

